## Context

- Large programs for real cases: application in economy, large computing, simulation, automatisation ...
- Maintenance is time and money consuming.
- Creating new programs is not the most current task now.

◆□▶ ◆□▶ ▲□▶ ▲□▶ ■ ののの

# Context

- Large programs for real cases: application in economy, large computing, simulation, automatisation ...
- Maintenance is time and money consuming.
- Creating new programs is not the most current task now.
- Several ways to answer : conception level, programming level, data level ...

◆□▶ ◆□▶ ▲□▶ ▲□▶ ■ ののの

# What is the software design

- Context:
  - Object oriented paradigm.
  - Data analysis and structuring is the starting point and the fundation.

▲□▶▲□▶▲□▶▲□▶ □ のQ@

Addition of task organisation and methods to formalize that.

## Data Analysis

- Real applications often imply complex data: management of bank account, hospital, employees of big companies or image/video analysis,
- Object Oriented paradigm is based on the analysis of data firstly.

(ロ) (同) (三) (三) (三) (○) (○)

Does it exist some methods to help us to analyze these data?

## Data Analysis

- Real applications often imply complex data: management of bank account, hospital, employees of big companies or image/video analysis,
- Object Oriented paradigm is based on the analysis of data firstly.

(ロ) (同) (三) (三) (三) (○) (○)

- Does it exist some methods to help us to analyze these data?
- It exists methodology and many recipes.

# Bibliography

#### For beginners :

- Object-Oriented Analysis and Design with Applications, G Booch (Addison-Wesley, 1992).
- *Object-Oriented Software Engineering*,I. Jacobson, M. Christerson, P. Jonsson, G. Overgaard (Addison-Wesley, 1993).
- *Object-Oriented Methods*, 3nd dition, I Graham (thompson Publisher, 1997).
- Website omg.org specifications, catalog of spec ...

◆□▶ ◆□▶ ▲□▶ ▲□▶ ■ ののの

## Find the good classes

• De-composition / Composition: an object is an individual element, real or abstract with a well defined role in the problem domain.

◆□▶ ◆□▶ ▲□▶ ▲□▶ ■ ののの

- Find the right objects and the size of each object.
- Decide where to attach behaviors.
- Create modules and links between them.

## **Basic Principles**

- **Objects** : base units organized in classes and sharing common traits (attributes or procedures). They can be entities from real world, concepts of the application or of the concerned domain.
- Encapsulation :
  - Data structures and implementation details are hidden to the other system objects.
  - The only way to access to the object state is to send to it a message which activate the execution of one of its methods.
- **Abstraction** : is the way to apply encapsulation and encapsulation make abstraction useful.

## **Basic Principles**

- Polymorphism : possibility to use the same expression for different operations. Inheritance is a specific form of polymorphism typical to the object oriented systems.
- Modularity : program partition which creates well-defined (and documented) frontiers into the program in the goal to reduce complexity(Meyers). The choice of a good set of modules for a given problem is as difficult as the choice of a good set of abstractions.

(日) (日) (日) (日) (日) (日) (日)

## UML - a tool to design applications

- Just a graphical language, not a method.
- 1990 Object Management Group : standardisation.
- Unification of the methods OMT (Booch) OOSE (Jacobson) et Rumbaugh : Unified Modeling Language (version 1.0 1997, version actuelle 1.3).

(ロ) (同) (三) (三) (三) (○) (○)

# Special UML

- UML Distilled: A brief guide to the standard object modeling language Martin Fowler (3rd edition).
- Instant UML, Pierre-Alian Muller.

#### **Internet sites**

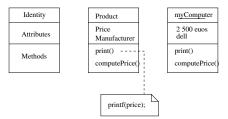
- Index to Object-Oriented Information Sources http://www.oonumerics.org/oon and www.omg.org
- UML Resources http://www.rational.com/uml/adobe.html http://umlcenter.visual-paradigm.com/LinksBooks.html
- Aspect-Oriented Programming Home Page http://aosd.net http://http://aspectj.org

## **Objects and classes**

Reminders :

Object = State + Behavior + Identity

UML graphical conventions



◆□▶ ◆□▶ ▲□▶ ▲□▶ □ のQ@

 Abstract classes are represented with the stereotype <abstract>

## **Object composition**

Object attributes can be themselves objects.

• Composition by value : responsability to create and to delete the object.



• Creating an object implies to create its attributes by value too.

< □ > < 同 > < 三 > < 三 > < 三 > < ○ < ○ </p>

# **Object composition**

 Composition by reference : it is a reference link to an object, this object can be shared by several another object,



◆□▶ ◆□▶ ▲□▶ ▲□▶ ■ ののの

- Creating the container does not imply to create the referenced object.
- **NB** : the diamond is always at the using object side.

# Methods and attributes visibility

- Public: a public attribute or method is specified with the + sign.
- **Private**: a private attribute or method is specified with the sign.

< □ > < 同 > < 三 > < 三 > < 三 > < ○ < ○ </p>

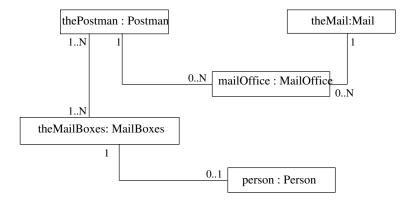
• **Protected**: a protected attribute or method is specified with the # sign.

# Association/Composition Arity

▲□▶ ▲□▶ ▲□▶ ▲□▶ ▲□ ● のへぐ

| 1  | 1 only one                    |
|----|-------------------------------|
| 01 | 0 or 1 association            |
| MN | from M to N (M and N integer) |
| *  | from 0 to several             |
| 0* | from 0 to several             |
| 1* | from 1 to several             |

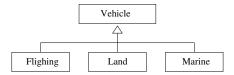
### Example of arities placed in diagram



◆□▶ ◆□▶ ◆三▶ ◆三▶ ・三 ・のへぐ

## Inheritance

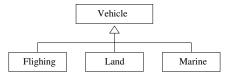
• Simple inheritance



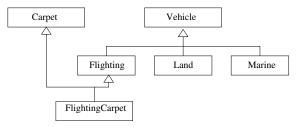
(ロ)、

## Inheritance

• Simple inheritance



#### • Multiple inheritance



◆□▶ ◆□▶ ◆∃▶ ◆∃▶ = のへで

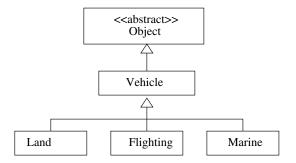
### **Meta-Classes**

- Definition :
  - A meta-classe defines class characteristics, it is a generic model of classes (attribute or behavior).
- Example :
  - abstract class, interface, by extension each class of class.

◆□▶ ◆□▶ ▲□▶ ▲□▶ ■ ののの

- We note that a meta-class is also an object of which the class is the reference base class from which all objects are built (Object class in Java).
- At the analysis and conception step, it does not exist difference between a class and a meta-class.

### **Meta-Class**



# Now You have to work !

- The problem:
  - Modeling a library application to manage the subscription lends.
  - There are two kinds of subscripters: adult and child.
- Rules to take books or video or CDs:
  - Adult: 7 things with a maximum of 5 books, 3 videos and 3 music CDs.
  - Child: 5 things with a maximum of 3 books for child and 2 videos.

◆□▶ ◆□▶ ▲□▶ ▲□▶ □ のQ@

- All the lends are for a period of 3 weeks maximum.
- Goal: give the class diagram for this application.

### **Classes Diagram**

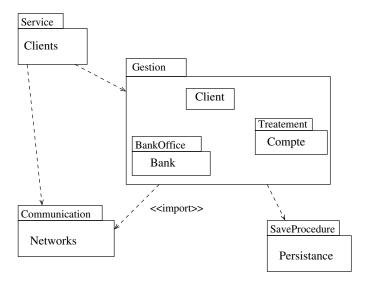
- Classes diagram is a static view of the model.
- It describes the internal structure of classes and their relations (inheritance, dependancy, composition ...).
- The terms : *static structural diagram* and *class diagram* are equivalent in UML terminology.
- It is a collection of declarative elements of the model. These elements are classified by typing mechanism.
- Note: it is possible to build a diagram which contains only interfaces and abstract classes. In this case, it is called a Meta-Model

### **Objects Diagram**

(ロ) (同) (三) (三) (三) (○) (○)

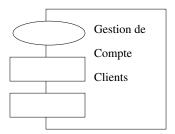
- It is the instance graph for the all object class.
- It is itself an instance of the class diagram.
- It is only used to illustrate examples.

### Package representation



## Module graph

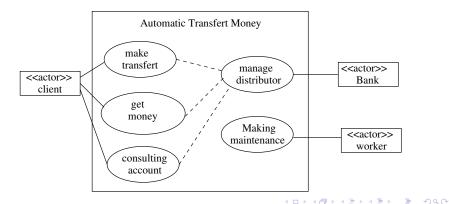
Modules are compiling sub-units. Some programming languages do not be able to implement this concept.



◆□▶ ◆□▶ ▲□▶ ▲□▶ □ のQ@

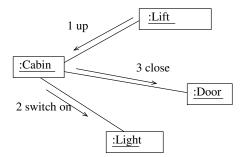
### Use cases diagram

- Communication, event or data flux diagram between external entities and the system.
- Give the external interface of the system.
- Only two kinds of represented objects: external actors and composants which interact directly with the actors.



## Collaboration diagram

- This diagram shows the interactions between objects and the structural relations which allows these interactions.
- The numerotation gives the order of messages.
- Time is not represented.



◆□▶ ◆□▶ ▲□▶ ▲□▶ □ のQ@

## Collaboration diagram

- Give the context for an objects set and the interactions beween these objects (messages sendings).
- Messages are given on the links which associate objects, these links are oriented from the caller to the destination.
- Allows to represent actors or external element.
- The links in the collaboration diagram have not the same semantic than the composition links into the class diagram.

(ロ) (同) (三) (三) (三) (○) (○)

## Sequence Diagram

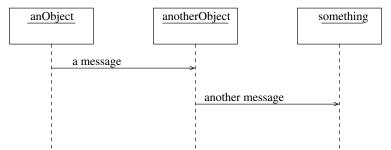
- Show interactions between object from the time point of view.
- Notation <sup>1</sup> :
  - An objet is materialized by a rectangle and a vertical line called *the life line*



<sup>&</sup>lt;sup>1</sup>Object Message Sequence Chart, Siemens Pattern Group. Wiley 1996 Pattern-riented Software

### Sequence diagram

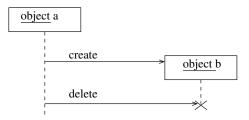
• The rank of the message sending is done by the position on the vertical axe.



▲□▶ ▲□▶ ▲ 三▶ ▲ 三▶ - 三 - のへぐ

### Sequence Diagram

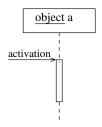
#### • Creation / destruction of object



▲□▶ ▲□▶ ▲ 三▶ ▲ 三▶ - 三 - のへぐ

### Sequence diagram

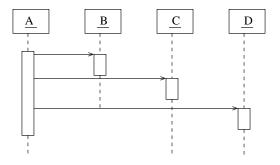
- Representation of activity periods for objects = working time for this object.
- Beginning and the end of the vertical band correspond to the beginning and the end of the activity period.



◆□▶ ◆□▶ ▲□▶ ▲□▶ ■ ののの

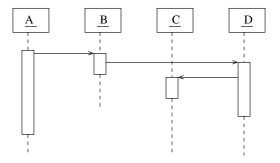
## Centralized - decentralized mode

• Sequence diagrammes can show the control structure choice.



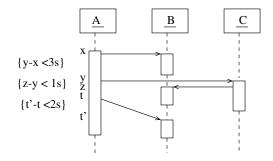
### Centralised - decentralised mode

Decentralised sending of messages.



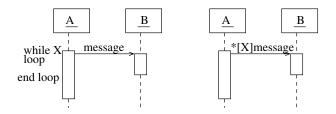
▲□▶ ▲□▶ ▲□▶ ▲□▶ = 三 のへで

### **Temporal constraints**



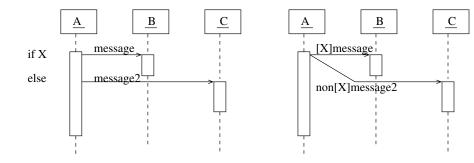
◆□▶ ◆□▶ ◆臣▶ ◆臣▶ 臣 のへぐ

## Loops and branchings



▲□▶ ▲□▶ ▲□▶ ▲□▶ ▲□ ● のへぐ


## Conditional branching



◆□ ▶ ◆□ ▶ ◆ □ ▶ ◆ □ ▶ ● □ ● ● ● ●

# State-transitions diagram

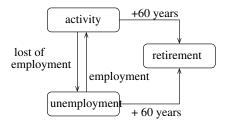
- An object is in a given state at each step.
- The state of an object is given by the values of its attributes



◆□▶ ◆□▶ ▲□▶ ▲□▶ □ のQ@

## State-transitions diagram

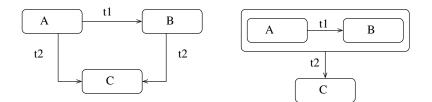
- The object change from a state to another one by using transition.
- Fired by event, transitions allows the change immediatly.



◆□▶ ◆□▶ ▲□▶ ▲□▶ □ のQ@

## Generalisation of states

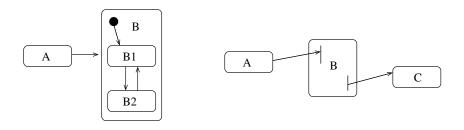
- To simplify the diagram, states can be put together into subclasses of a generic class.
- A state can be decomposed into several separeted (exclusive) sub-states, object can be only in only one state at the same time.



・ コット (雪) ( 小田) ( コット 日)

## Exemple of agregation of states

• How to decompose states without breaking the abstraction frontier.

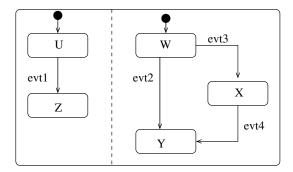


・ ロ ト ・ 雪 ト ・ 雪 ト ・ 日 ト

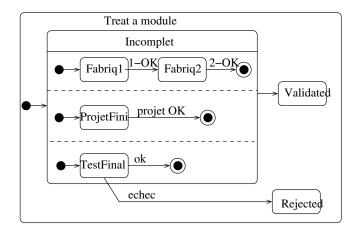
3

## Agregation of states

 Agregation of several automatas which work simultaneously and independently

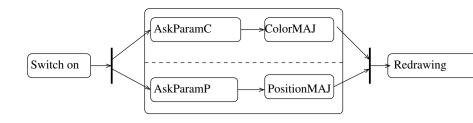


## Agregation of state



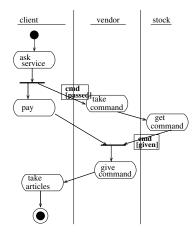
・ロト・四ト・モート ヨー うへの

## **Complex transitions**



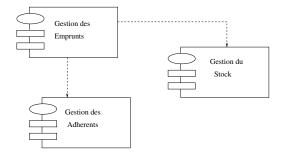
・
・
・
・
・
・
・
・
・
・
・
・
・
・
・
・
・
・
・
・
・
・
・
・
・
・
・
・
・
・
・
・
・
・
・
・
・
・
・
・
・
・
・
・
・
・
・
・
・
・
・
・
・
・
・
・
・
・
・
・
・
・
・
・
・
・
・
・
・
・
・
・
・
・
・
・
・
・
・
・
・
・
・
・
・
・
・
・
・
・
・
・
・
・
・
・
・
・
・
・
・
・
・
・
・
・
・
・
・
・
・
・
・
・
・
・
・
・
・
・
・
・
・
・
・
・
・
・
・
・
・
・
・
・
・
・

#### Activity diagram



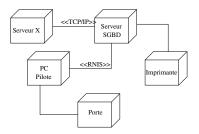
(ロ)、

## **Composants Diagram**



◆□ ▶ ◆□ ▶ ◆ □ ▶ ◆ □ ▶ ● □ ● ● ● ●

## **Deployement Diagram**



▲□▶ ▲□▶ ▲□▶ ▲□▶ ▲□ ● のへぐ