# Software Engineering and Design

Master 2
Pôles Universitaires Français
Marie Beurton-Aimar
Université de Bordeaux

### Software design

- 7 sessions of lectures and 10 sessions of TD.
- 2 parts :
  - · Object design and data structuring.
  - Programs structuring and reusable objects.

### Software design

- 7 sessions of lectures and 10 sessions of TD.
- 2 parts :
  - Object design and data structuring.
  - Programs structuring and reusable objects.
- Main questions:
  - Howto? Methods? Tools?

#### Context

- · Large programs for real cases.
- Maintenance is time and money consuming.
- Creating new programs is not the common task now.

#### Context

- Large programs for real cases.
- Maintenance is time and money consuming.
- Creating new programs is not the common task now.
- Several ways to answer: conception level, programming level, data level...

# What is the software design

- Context:
  - Object oriented paradigm.
  - Data analysis and structuring is the starting point and the fundation.
- Addition of task organisation and methods to formalize that.

#### **Data Analysis**

- Real applications often imply complex data.
- Object Oriented paradigm is based on the analysis of data firstly.
- Does it exist some methods to help us to analyze these data?

#### **Data Analysis**

- Real applications often imply complex data.
- Object Oriented paradigm is based on the analysis of data firstly.
- Does it exist some methods to help us to analyze these data?
- It exists methodology and many recipes.

# Bibliography

#### Best-of:

- Object-Oriented Analysis and Design with Applications, G Booch (Addison-Wesley, 1992).
- Object-Oriented Software Engineering, I. Jacobson, M. Christerson, P. Jonsson, G. Overgaard (Addison-Wesley, 1993).

#### The outsiders:

 Object-Oriented Methods, 3nd édition, I Graham (thompson Publisher, 1997).

#### Find the good classes

- De-composition / Composition: an object is an individual element, real or abstract with a well defined role in the problem domain.
- Find the right objects and the size of each object.
- Decide where to attach behaviors.
- Create modules and links between them.

### **Basic Principles**

 Objects: base units organized in classes and sharing common traits (attributes or procedures). They can be entities from real world, concepts of the application or of the concerned domain.

#### Encapsulation :

- Data structures and implementation details are hidden to the other system objects.
- The only way to access to the object state is to send to it a message which activate the execution of one of its methods.
- Abstraction: is the way to apply encapsulation and encapsulation make abstraction useful.

### **Basic Principles**

- Polymorphism: possibility to use the same expression for different operations. Inheritance is a specific form of polymorphism typical to the object oriented systems.
- Modularity: program partition which creates well-defined (and documented) frontiers into the program in the goal to reduce complexity(Meyers). The choice of a good set of modules for a given problem is as difficult as the choice of a good set of abstractions.

# UML - a tool to design applications

- Just a graphical language, not a method.
- 1990 Object Management Group: standardisation.
- Unification of the methods OMT (Booch) OOSE (Jacobson) et Rumbaugh: Unified Modeling Language (version 1.0 1997, version actuelle 1.3).

# Special UML

- UML Distilled: A brief guide to the standard object modeling language Martin Fowler (3rd edition).
- Instant UML, Pierre-Alian Muller.

#### Internet sites

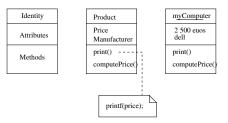
- Index to Object-Oriented Information Sources http://www.oonumerics.org/oon and www.omg.org
- UML Resources http://www.rational.com/uml/adobe.html http://umlcenter.visual-paradigm.com/LinksBooks.html
- Aspect-Oriented Programming Home Page http://aosd.net http://http://aspectj.org



### Objects and classes

· Reminders:

UML graphical conventions



 Abstract classes are represented with the stereotype <abstract>



### Object composition

Object attributes can be themselves objects.

 Composition by value: responsability to create and to delete the object.



 Creating an object implies to create its attributes by value too.

# Object composition

 Composition by reference: it is a reference link to an object, this object can be shared by several another object,



- Creating the container does not imply to create the referenced object.
- NB: the diamond is always at the using object side.

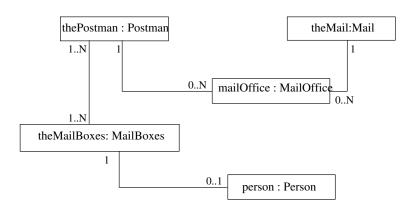
# Methods and attributes visibility

- Public: a public attribute or method is specified with the + sign.
- Private: a private attribute or method is specified with the – sign.
- Protected: a protected attribute or method is specified with the # sign.

# Association/Composition Arity

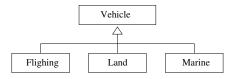
1	1 only one
01	0 or 1 association
MN	from M to N (M and N integer)
*	from 0 to several
0*	from 0 to several
1*	from 1 to several

### Example of arities placed in diagram



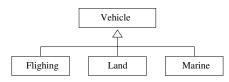
#### Inheritance

#### • Simple inheritance

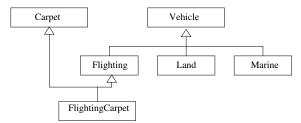


#### Inheritance

#### • Simple inheritance



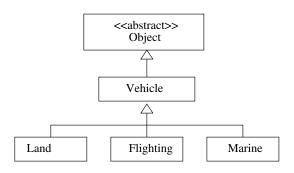
#### • Multiple inheritance



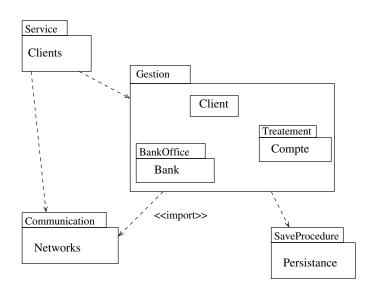
#### Meta-Classes

- Definition :
  - A meta-classe defines class characteristics, it is a generic model of classes (attribute or behavior).
- Example:
  - abstract class, interface, by extension each class of class.
- We note that a meta-class is also an object of which the class is the reference base class from which all objects are built (Object class in Java).
- At the analysis and conception step, it does not exist difference between a class and a meta-class.

#### Meta-Class

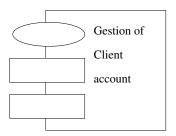


# Package representation



# Module graph

Modules are compiling sub-units. Some programming languages do not be able to implement this concept.



### Classes Diagram

- Classes diagram is a static view of the model.
- It describes the internal structure of classes and their relations (inheritance, dependancy, composition . . . ).
- The terms: static structural diagram and class diagram are equivalent in UML terminology.
- It is a collection of declarative elements of the model.
   These elements are classified by typing mechanism.
- Note: it is possible to build a diagram which contains only interfaces and abstract classes. In this case, it is called a Meta-Model

### **Objects Diagram**

- It is the instance graph for the all object class.
- It is itself an instance of the class diagram.
- It is only used to illustrate examples.

#### Now You have to work!

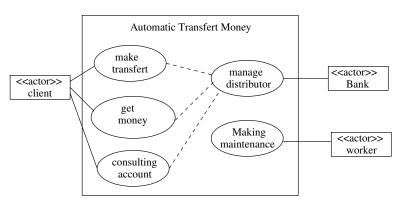
- The problem:
  - Modeling a library application to manage the subscription lends.
  - There are two kinds of subscripters: adult and child.
- Rules to take books or video or CDs:
  - Adult: 7 things with a maximum of 5 books, 3 videos and 3 music CDs.
  - Child: 5 things with a maximum of 3 books for child and 2 videos.
- All the lends are for a period of 3 weeks maximum.
- Goal: give the class diagram for this application.

#### The college time table

- Give the class diagram of this application:
  - Students, professors and rooms have their own time table
  - Firstly, we need to be able to answer to these questions:
     where is a classe at this moment? where is a particular student? This room is it free at this time?
  - Secondly, we want to organize a day to visit museum, can we find two free professors to go with the classe.

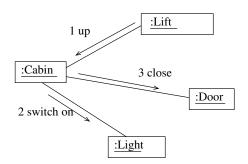
### Use cases diagram

- Communication, event or data flux diagram between external entities and the system.
- Give the external interface of the system.
- Only two kinds of represented objects: external actors and composants which interact directly with the actors.



# Collaboration diagram

- This diagram shows the interactions between objects and the structural relations which allows these interactions.
- The numerotation gives the order of messages.
- Time is not represented.



### Collaboration diagram

- Give the context for an objects set and the interactions beween these objects (messages sendings).
- Messages are given on the links which associate objects, these links are oriented from the caller to the destination.
- Allows to represent actors or external element.
- The links in the collaboration diagram have not the same semantic than the composition links into the class diagram.

#### Sequence Diagram

- Show interactions between object from the time point of view.
- Notation <sup>1</sup>:
  - An objet is materialized by a rectangle and a vertical line called the life line

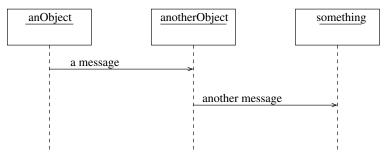


¹Object Message Sequence Chart, Siemens Pattern Group. Wiley 1996

Pattern-riented Software

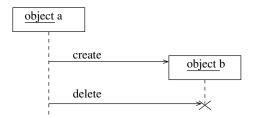
#### Sequence diagram

 The rank of the message sending is done by the position on the vertical axe.



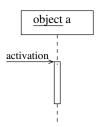
# Sequence Diagram

Creation / destruction of object



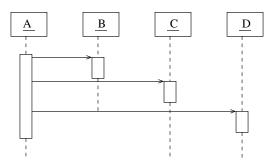
## Sequence diagram

- Representation of activity periods for objects = working time for this object.
- Beginning and the end of the vertical band correspond to the beginning and the end of the activity period.



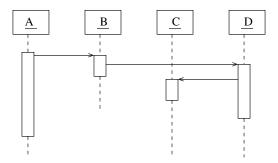
#### Centralized - decentralized mode

 Sequence diagrammes can show the control structure choice.

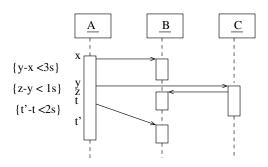


#### Centralised - decentralised mode

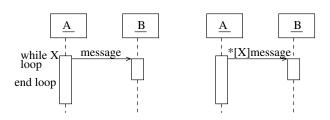
Decentralised sending of messages.



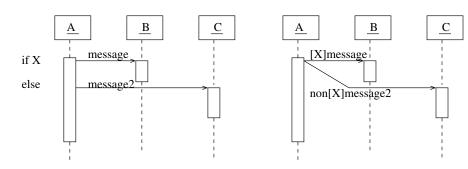
## Temporal constraints



# Loops and branchings




# Conditional branching



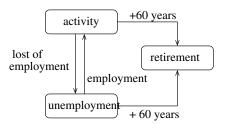
#### State-transitions diagram

- An object is in a given state at each step.
- The state of an object is given by the values of its attributes



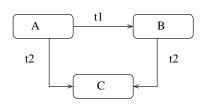
#### State-transitions diagram

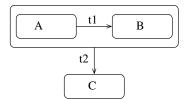
- The object change from a state to another one by using transition.
- Fired by event, transitions allows the change immediatly.



#### Generalisation of states

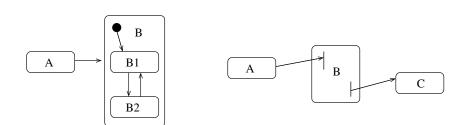
- To simplify the diagram, states can be put together into subclasses of a generic class.
- A state can be decomposed into several separeted (exclusive) sub-states, object can be only in only one state at the same time.





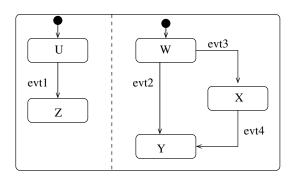
## Exemple of agregation of states

 How to decompose states without breaking the abstraction frontier.

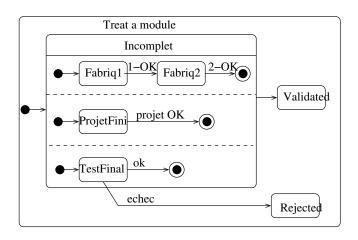


## Agregation of states

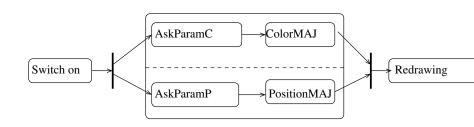
 Agregation of several automatas which work simultaneously and independently



## Agregation of state



# Complex transitions



## Activity diagram

