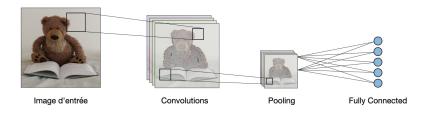
Deep Learning and Neural Network

Marie Beurton-Aimar, LE Van Linh

December 10, 2020

Introduction

- In CNN we identify :
 - Input data that has to be transform.
 - Convolutional layers
 - Pooling layer(s)
 - Fully connected layer.



Goal

- Extract features of the input volume.
- Need to set the size of each filter on the layers. Could be different for each layer.

1	1	1	0	0
0	1	1	1	0
0	0	1	1	1
0	0	1	1	0
0	1	1	0	0

1	0	1
0	1	0
1	0	1

Input

Filter / Kernel

Goal

- Extract features of the input volume.
- Need to set the size of each filter on the layers. Could be different for each layer.

1x1	1x0	1x1	0	0
0x0	1x1	1x0	1	0
0x1	0x0	1x1	1	1
0	0	1	1	0
0	1	1	0	0

4	

Input x Filter

Feature Map

Goal

- Extract features of the input volume.
- Need to set the size of each filter on the layers. Could be different for each layer.

1	1x1	1x0	0x1	0
0	1x0	1x1	1x0	0
0	0x1	1x0	1x1	1
0	0	1	1	0
0	1	1	0	0

4	3	

Input x Filter

Feature Map

Goal

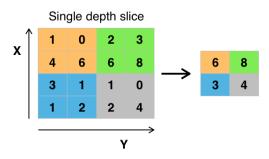
- Extract features of the input volume.
- Need to set the size of each filter on the layers. Could be different for each layer.

1	1	1	0	0
0	1	1	1	0
0	0	1x1	1 x 0	1x1
0	0	1x0	1x1	0x0
0	1	1x1	0x0	0x1

4	3	4
2	4	3
2	3	4

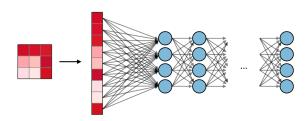
Pooling Layer

- Pooling layer reduces the spatial dimensions of the input.
- Allows to control overfitting.
- Several functions are available: max pooling, average pooling, L2-norm




Fully Connected Layer

- Use as input a vector where each data is connected to a neurone.
- Main goal is to achieve the task classification, scores...



Parameters

- Stride: pixel number of the sliding window for convolution or pooling.
- Zero-padding: adding value to adjust image/matrix size.



Parameters

- Batch size: define the number of samples to work through before updating the internal model parameters.
- Learning rate: control how much to change the model in response to the estimated error each time the model weights are updated.
- Epochs number : define the number times that the learning algorithm will work through the entire training datase.

Evaluation - Metric

- Loss value: evaluate how the madel is training produced from the loss function that estimates the loss of the model so that the weights can be updated to reduce the loss on the next evaluation.
- Accuracy: a metric to measure the algorithm performance at the end.
- Mean Average Precision: compute the average precision value for recall value over 0 to 1. Seee Precision/Recall.
- F1 Score: combine precision and recall relative to a specific positive class. It is a weighted average of the precision and recall, where an F1 score reaches its best value at 1 and worst at 0

Activation Functions

ReLU Layer^a

^aRelu Module http://cs231n.github.io/convolutional-networks/

- Layer to correct data take into account the non-linearity of the process of classification.
- One example of Relu fonction f(x) = max(0, x)

SoftMax

- Use a score vector as inputs.
- Produce a vector of probabilities as response (output).

Using a Deep Network

Data organisation

- Training and Validation data set are rebuild at each epoch.
- Don't miss to shuffle at each epoch.
- Usual parameters are 80% for training and 20% for validation.
- Test data has to be kept apart and never seen before the test step.

Re-using a model

- Saving the model to apply to test data or to fine-tune another CNN.
- Transfert learning or fine-tuning: re-use a training model to feed another one for another task and another data set.

CNN Architecture

AlexNet

- Creating in 2010 for the ILSVRC challenge, won in 2012 with an error-rate of 15.3%.
- Original paper: ImageNet Classification with Deep Convolutional Neural Networks by Alex Krizhevsky et al.
- Imagenet dataset: 22 000 classes and 15 millions of images.
- 8 Layers including Dropout layer. producing 60 millions of parameters.
- Replace tanh function by Rectified Linear Units (ReLU), fastest computing.
- Able to use multiple GPU.
- Special pooling with overlap.
- Data augmentation: 2048 times.

CNN Architecture

VGG Family

- Creating in 2014 for the ILSVRC challenge.
- VGG16: 16 convolutional layers. 138 millions of parameters.
- 13 convolutional layers, Reduce the size filter to 3X3.
- 3 fully connected layers.
- Original paper: Very Deep Convolutional Networks for Large Scale Image Recognition by Karen Simonyan et al.